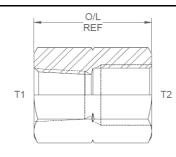
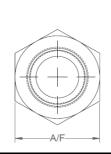
NPTF fixed female x METRIC fixed female 1.5mm pitch

Aug-21 0435 IMP

All dimensions are imperial unless stated.





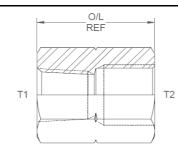


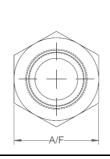
		T1	T2	O/L	A/F
	90101	1/4	M12 x 1.5	1.155	19mm
	90102	1/4	M14 x 1.5	1.155	19mm
	90103	1/4	M16 x 1.5	1.2	22mm

NPTF fixed female x METRIC fixed female 1.5mm pitch

Aug-21
0435 METRIC

A/F dimensions are imperial unless stated.







	T1	T2	O/L	A/F
90101	1/4	M12 x 1.5	29.34	19mm
90102	1/4	M14 x 1.5	29.34	19mm
90103	1/4	M16 x 1.5	30.48	22mm